

## **JOB SEARCH REPORT - NOV 2021**

Page 1 of 2 | Who are the people looking for work?

•

Monthly Users

### FILTER

Α

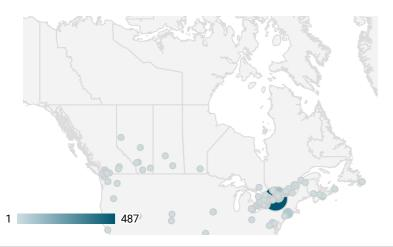
AGE GROUP

**GENDER** 

|     | City           | Users   | Pageviews 🔹 |
|-----|----------------|---------|-------------|
| 1.  | Kingston       | 59      | 487         |
| 2.  | Toronto        | 64      | 118         |
| 3.  | Ottawa         | 28      | 97          |
| 4.  | Dublin         | 27      | 81          |
| 5.  | Shelton        | 3       | 71          |
| 6.  | (not set)      | 32      | 67          |
| 7.  | Brockville     | 20      | 45          |
| 8.  | Kawartha Lakes | 9       | 24          |
| 9.  | Hamilton       | 9       | 23          |
| 10. | London         | 2       | 22          |
| 11. | Montreal       | 19      | 19          |
| 12. | Niagara Falls  | 1       | 18          |
| 13. | Mississauga    | 10      | 17          |
| 14. | Peterborough   | 5       | 15          |
| 15. | Manila         | 1       | 14          |
| 16. | Quebec City    | 10      | 14          |
| 17. | Forest City    | 13      | 13          |
| 18. | Shanghai       | 12      | 12          |
| 19. | Tecumseh       | 1       | 12          |
| ~~  | <b>D</b>       | 1 100 / | 150         |

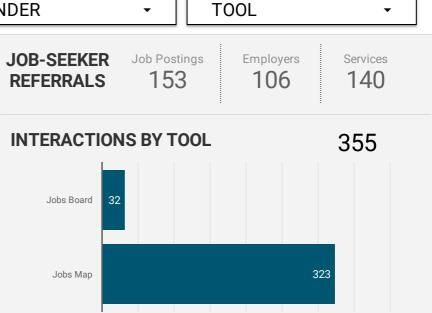
-100/156 <

>





Job search data is collected from user interactions with the job finding tools on the www.workforcedev.ca website. Location data is collected by Google Analytics and cannot be filtered using the age range, gender or tool filters at the top of the page.



200

300

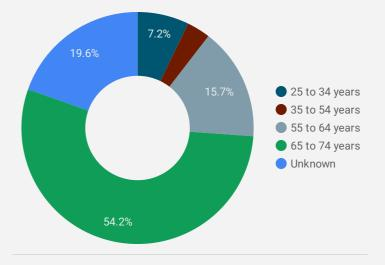
400

**INTERACTIONS BY AGE GROUP** 

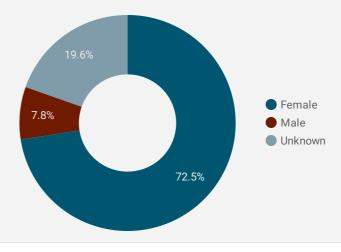
100

TOTAL INTERACTIONS

0



**INTERACTIONS BY GENDER** 





560 **-33.2**%



# **JOB SEARCH REPORT - NOV 2021**

Page 2 of 2 | What kind of jobs are people looking for?

▼

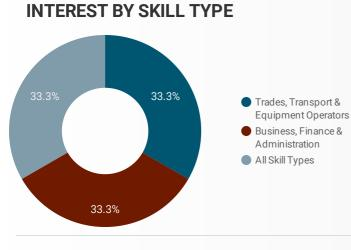
Monthly Users 560

▼

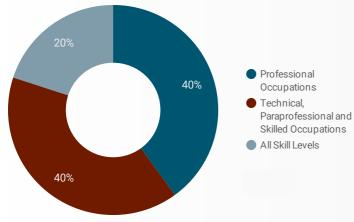
AGE GROUP

GENDER

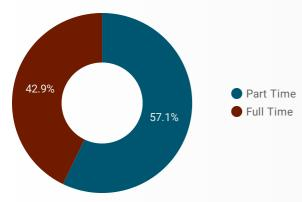
TOOL



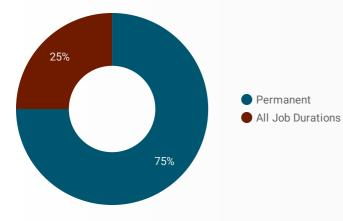
#### **INTEREST BY SKILL LEVEL**



#### **INTEREST BY JOB TYPE**



#### **INTEREST BY JOB DURATION**



#### **TOP EMPLOYERS & AGENCIES**

▼

| EMPLOYER                       | POSTI        | IGS • |
|--------------------------------|--------------|-------|
| John's Towing                  | 2            | 3     |
| Hear Well Be Well              | ç            | )     |
| Gardiners Road Animal Hospital | 4            | ļ     |
| Sibwest Inc.                   | 4            | Ļ     |
| KPMG Canada                    | 4            | ļ     |
| Canada Post - Postes Canada    | Э            | }     |
| Lululemon                      | Э            | }     |
| The Skyline Group of Companies | 3            | }     |
| Stokes Inc.                    | З            | }     |
| Protech Business Solutions     | 3            | }     |
| Mechanics Hub                  | З            | }     |
| G-Tel Engineering              | 2            | 2     |
| Quinte Health Care             | 2            | 2     |
| Taggart Construction Limited   | 2            | 2     |
|                                | 1 - 50 / 105 | < >   |

### **TOP OCCUPATIONS**

| 4-DIGIT NOC CODE                                 | POSTINGS -          |
|--|---------------------|
| Transport truck drivers                          | 25                  |
| Administrative assistants                        | 14                  |
| Retail salespersons                              | 13                  |
| Light duty cleaners                              | 8                   |
| Retail and wholesale trade managers              | 6                   |
| Cooks  | 5                   |
| Food counter attendants, kitchen helpers and re  | 4                   |
| Receptionists                                    | 4                   |
| Financial managers                               | 3                   |
| Professional occupations in advertising, market  | 3                   |
| Residential and commercial installers and servi  | 3                   |
| Letter carriers                                  | 3                   |
| Painters and decorators (except interior decorat | 3                   |
| Construction managers                            | 3                   |
| 1 - 50 /   | 68 <b>&lt; &gt;</b> |